



Patient Guide Zmachine® Insight & Insight+

30 minutes before bedtime, begin the instructions on page 6

You are advised to read and understand this entire guide before using the Zmachine.

The information in this guide has been carefully checked and is believed to be accurate. However, in the interest of continued product development, General Sleep Corporation reserves the right to make changes and improvements to this guide and to the product(s) that it describes, at any time, and without notice or obligation. If you do not understand the instructions contained in this guide, or require assistance in setting up, using, or maintaining this equipment, please contact your healthcare provider or General Sleep Corporation.

Caution:

Federal Law (USA) restricts this device to sale by, or on the order of, a physician or other qualified healthcare practitioner licensed by the laws of the state in which he or she practices to use or order the use of this device.

Mailing and Shipping Address General Sleep Corporation

26250 Euclid Avenue, Suite 709 Cleveland, OH 44132, USA

Telephone (888) 330-4424

Web Site www.GeneralSleep.com

Guide Revision: 1.6

Copyright © 2019 by General Sleep Corporation All rights reserved

Table of Contents

About this Guide	i	
Table of Contents		
Introduction	1	
Indications for Use	1	
Symbol Descriptions	1	
Description of Components	2 3	
The Zmachine Indicators & Elements		
Warnings and Cautions		
Disposal	4	
Cleaning	4	
Interference	4	
Positioning the Zmachine	5	
Step 1: Clean/Prepare Skin	6	
Step 2: Apply Sensor Pads	7	
Step 3: Secure the Sensor Pads	8	
Step 4: Attach the Patient Cable	9	
Step 5: Connect the Patient Cable	10	
Step 6: Zmachine Sleep Functions	11	
Step 7: Disconnect the Patient Cable	12	
Step 8: Remove the Sensor Pads	13	
Step 9: Charge		
Frequently Asked Questions		
Legal	16	

ii Patient Guide

Introduction

The Zmachine[®] Insight and Insight+ are high technology sleep systems that use state-of-the-art brainwave monitoring technology to determine your unique sleep patterns. The Zmachine is typically used in the home to assist your healthcare provider in understanding and improving your sleep.

Indications for Use

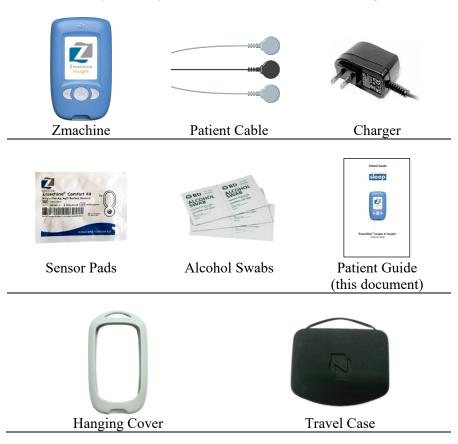
The Zmachine is a single-channel, EEG acquisition and analysis system, designed for use in the home or clinical environments. This device is intended to be used by qualified healthcare practitioners to monitor the wake and sleep states of adult patients and as an adjunct to their diagnosis of sleep disorders.

Symbol Descriptions

Symbol	Definition of Symbol
	Read and understand the instructions before using this system.
	This system is not rated for use in wet conditions. Keep dry.
Ŗ	Federal Law (USA) restricts this device to sale by, or on the order of, a physician or other qualified healthcare practitioner licensed by the law of the state in which he or she practices to use or order the use of this device.
★	IEC 60601-1 Type BF applied parts.
RoHS	Built according to RoHS (Restriction of Use of Hazardous Substances) regulations that limit or ban specific substances in new electronic and electric equipment.
SGS US	Product tested and certified by SGS North America, Inc. to meet worldwide safety standards.

Description of Components

The Zmachine system may include some or all of the following items:



Note: Due to differences in brand and model numbers, part appearances may vary. Only use General Sleep approved parts and accessories.

The Zmachine Indicators & Elements



Warnings and Cautions

If you have any questions or concerns, you should contact your Healthcare Provider <u>before</u> using the Zmachine.

Warnings and Cautions

Do not use the Zmachine on newborns, infants, or children. The Zmachine has only been tested on adults.

Do not use the Zmachine if you have a pacemaker, cardiac defibrillator, or other medical electronic device.

Do not use the Zmachine in an oxygen rich or explosive atmosphere.

Do not use the Zmachine if you have fragile or damaged skin.

Do not use the Zmachine if you feel that you may not be capable of freeing yourself in the event that you become tangled with the patient cable.

Keep all parts and accessories out of reach of children and pets. The small parts and accessories (such as sensor pads and their clear backings) could present a choking hazard to small children and pets. Some patients may experience skin irritation, hypersensitivity, or allergic reaction to the self-stick sensors. If this occurs, discontinue use of the Zmachine and contact your healthcare provider for further instructions.

Take care to arrange the patient cable in such a manner as to avoid entanglement.

Do not open the Zmachine enclosure for any reason.

Electric blankets should not be used with the Zmachine as this may interfere with the sensitive amplifiers.

Warnings and Cautions

The Zmachine should be kept away from transmitters, power transformers, motors and similar equipment that generate strong electromagnetic fields.

Do not allow the conductive parts of the Zmachine sensor pads and connectors to contact other conductive parts, including earth ground. Do not immerse the Zmachine in liquid. Care should be exercised to avoid exposing the Zmachine to liquids or small particles.

The Zmachine is designed for indoor use only. If exposed to cold temperatures during transportation, allow the Zmachine system to reach room temperature before using.

If, at any time, function or safety of the Zmachine is thought to be impaired, the Zmachine device should be taken out of operation, secured against unintended use, and returned to your system provider. Do not attempt to service the Zmachine.

The Zmachine includes an internal Lithium Ion battery and must not be disposed of in a fire.

Disposal

Dispose of any used sensor pads and alcohol swabs, but do not dispose of the Zmachine system or accessories. These should be returned to your system provider.

Cleaning

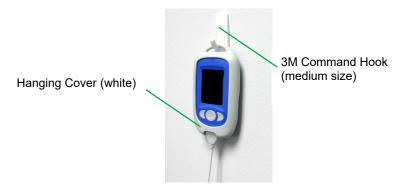
The outer surfaces of the Zmachine may be cleaned as needed. To remove fingerprints and dirt, use a small amount of water or isopropyl alcohol to dampen a soft cloth and wipe the surface clean. Do not immerse the Zmachine or allow any liquid to enter the enclosure.

Interference

The Zmachine acquires and analyzes very low level brainwave signals. As such, equipment that generates strong electromagnetic fields (such as electric blankets) should not be used with the Zmachine.

Positioning the Zmachine

If you received your Zmachine with a hanging cover and a 3M Command[®] Medium Utility Hook (pictured), your system can be positioned to hang behind your head during sleep. This allows you to orient the patient cable toward the top of your head, thereby allowing the maximum freedom of movement during sleep.



Apply the 3M Command Hook in accordance with manufacturer instructions. Locate the hook at the head of your bed, either on the wall or headboard, just to the side of where you normally sleep, and approximately two (2) feet above your bed (see red boxes for sample locations).

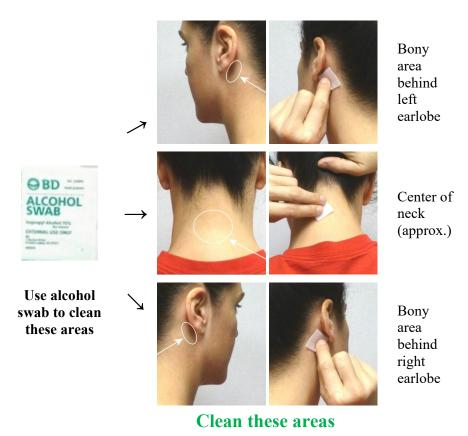


Locate the hook such that the Zmachine will not hit your head if it were to fall.

Step 1: Clean/Prepare Skin

At least 30 minutes before going to bed, prepare skin for the sensor pads as shown:

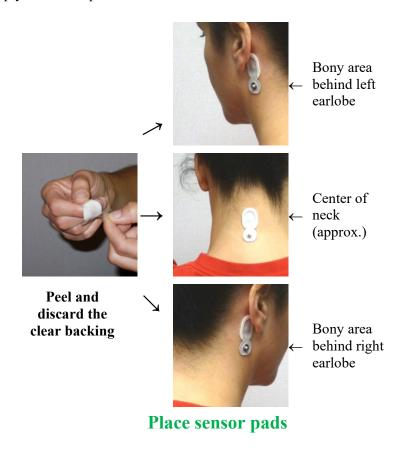
Using an alcohol swab, clean the three circled areas on your skin. One swab is enough for all three areas.



Hint: A mirror can be helpful for this and the next step.

Note: Let skin air dry for about 30 seconds, or pat dry with a tissue, before applying the sensor pads.

Apply the sensor pads as shown:



Warning! The clear backings are a choking hazard and should be kept away from children and pets.

Hint: A mirror can be helpful in positioning the sensor pads behind your ears. The location of the neck sensor pad needs only be approximate.

Hint: Do <u>not</u> fold your earlobe out of the way when applying the ear sensor pads as this could place the sensor in the fold of your ear which may be uncomfortable.

<u>Never press the center</u> portion of the sensor pad. Rub the outer edge of each sensor pad with your fingertip to secure the adhesive.



NO!



YES

Note: If you are not satisfied with the placement of a sensor pad, simply remove, discard, and repeat the steps above using a fresh sensor pad. Never re-use a sensor pad.

Now, <u>wait 30 minutes</u> before continuing onto Step 4.

This will allow time for the sensor pads to adhere properly to your skin.

Step 4: Attach the Patient Cable

When ready for bed, snap the individual patient cable wires onto the sensor pads as shown.

BLACK wire to the NECK sensor pad WHITE wires to the EAR sensor pads



CORRECT

Note: The BLACK wire should ONLY be attached to NECK sensor.


Note: Either white wire can be connected to either ear sensor.

Hint: You can arrange the wires to fall in front or behind you,

whichever is more comfortable.


Step 5: Connect the Patient Cable

When you are in bed and <u>ready to attempt sleep</u> (not reading or doing any other activity), plug the free end of the patient cable into the Zmachine. The Zmachine will turn on automatically.



Connecting the Patient cable to the Zmachine

After starting, the Zmachine will automatically check the connection between the sensor pads and your skin. If a sensor needs to be replaced, and at least 30 minutes has passed since the sensor pads were applied, simply remove, discard, and repeat the steps above using a fresh sensor pad. Never re-use a sensor pad.



All Pass



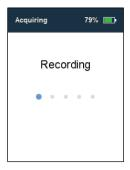
Replace white wire with 2 raised bumps

Note: One of the white sensor wires has two raised bumps on the snap connector which can be felt with your finger tip, and the other is smooth. These bumps are used to distinguish the wires during the sensor check.

Hint: The Zmachine display will automatically dim and then turn off while running. Pressing any button will wake the display for a few seconds. The system continues to run while the display is off.

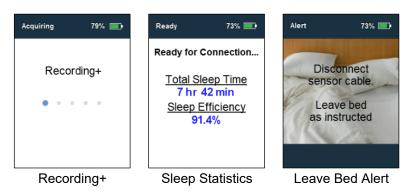
Step 6: Zmachine Sleep Functions

When the Zmachine is collecting your sleep information, it will display the *Recording* screen.



Recording Screen


<u>Insight+ Only</u>: After about two nights of use, the Zmachine will automatically switch from *Recording* to *Recording*+. At this time, the Zmachine may display additional information about your sleep (updated and displayed each time you unplug the patient cable), and/or may produce an alert for you to leave bed (beeping sound while displaying an empty bed).



Note: Your healthcare provider may, or may not, have enabled the functions described above.

Step 7: Disconnect the Patient Cable

When leaving bed for any reason or when you are no longer trying to sleep, unplug the patient cable from the Zmachine while lifting slightly on the connector to disengage the locking tab.



Disconnecting the Patient cable from the Zmachine

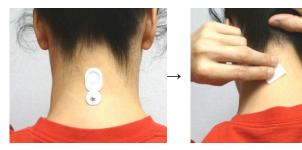
Note: The Zmachine will automatically stop monitoring and finish processing (this may take several seconds). The system display will automatically dim and then turn off. The Zmachine will shut down completely within two minutes.

Hint: If planning to return to bed, place the Zmachine on your pillow as a reminder to re-connect when you return to bed. If you are done sleeping, then proceed to the next steps.

Step 8: Remove the Sensor Pads

When you are finished trying to sleep and the patient cable has been disconnected from the Zmachine:

- 1. Unsnap the patient cable wires from the sensor pads.
- 2. Carefully peel the sensor pads from you skin and discard.
- 3. Remove any remaining gel and/or adhesive from your skin using soap and water or an alcohol swab.



Unsnap patient cable wires

Remove sensor pads & clean skin

Warning! The used sensor pads are a choking hazard and should be kept away from children and pets.

Step 9: Charge

The Zmachine has enough battery power to run for one full night and should be charged during the day in preparation for the next night of use.

- 1. Plug the free end of the charger cable into the Zmachine.
- 2. Plug the charger into a wall outlet. The Zmachine will start and stop charging automatically and can safely remain connected to the charger until ready for the next use.





Connect charger to Zmachine

Plug charge into wall outlet

Note: Always fully charge the Zmachine before each use. It can take at least three hours to obtain a full charge.

Frequently Asked Questions

Can I get out of bed for a drink, to use the bathroom, etc. when connected to the Zmachine?

Yes, simply unplug the patient cable from your Zmachine and place the Zmachine on your pillow. The patient cable can stay connected to your sensor pads when you are out of bed. When you return to bed, simply reconnect to the Zmachine to continue.

Can I lie on the patient cable?

Yes, lying on the patient cable and wires is absolutely fine and will not influence the recording.

I feel that my skin is a little irritated when I first remove the sensor pads in the morning. Is this normal?

Yes, the sensor pads can cause minor skin irritation or drying for some people. This is normal with daily use and should disappear within about a half hour following removal of the sensor pads and cleaning of any residual gel and/or adhesive. If your skin is dry, you may use a dab of hand lotion or face lotion over the affected areas in the morning. If you have any concerns, discontinue use and contact your healthcare provider for further instructions.

Do I need to charge the Zmachine every morning?

Yes, the Zmachine needs to be re-charged every morning in preparation for the next night of use. To ensure a full charge, the Zmachine can remain connected to the charger until ready for the next use.

Trademark and Intellectual Property Rights

The Z logo, Zmachine, and General Sleep are registered trademarks of General Sleep Corporation. The Zmachine has been designed and developed by General Sleep Corporation, Cleveland, Ohio, USA. At the time this manual was printed, the Zmachine was protected by the following patents:

United States Patents: 5813993, 7654948, 8089283, 8512221

Canadian Patents: 2201694, 2516093, 2783015

European Patents: 1124611, 2512573

Japanese Patents: 4532739, 4721451, 5684828

User Agreement

This User Agreement ("Agreement") sets forth the terms of use by and between Consolidated Research, Inc. d/b/a General Sleep Corporation ("GSC"), an Ohio corporation, whose address is 26250 Euclid Avenue, Suite 709, Cleveland, OH 44132, and the user of the subject equipment known as the Zmachine ("User"). User agrees that the Zmachine will at all times be used and operated solely in the conduct of User's business for the purpose for which it was designed and intended and under and in compliance with applicable laws and all lawful acts, rules, regulations and orders of any governmental bodies or officers having power to regulate or supervise the use of such property. User further agrees to ensure that third parties to which it gives access to the Zmachine will at all times be used and operated solely in the conduct of User's business for the purpose for which it was designed and intended and under and in compliance with applicable laws and all lawful acts, rules, regulations and orders of any governmental bodies or officers having power to regulate or supervise the use of such property. The Zmachine contains certain pre-loaded computer software which is licensed but not sold or otherwise transferred to User and is subject to the Software License Agreement terms contained in this Manual. GSC warrants that the Zmachine will be free from defects in workmanship or materials, when given normal, proper, and intended usage for a period of two (2) years ("Warranty Period") from the date of its shipment to User. Excluded from this warranty are expendable components and supply items such as, but not limited to, sensors and sensor cables. GSC's obligations under this warranty are to repair or replace any warranted product (or part thereof) that GSC reasonably determines to be covered by this warranty and to be defective in workmanship or materials provided that the User has given notice of such warranty claim within the Warranty Period and the warranted product is returned to the GSC with freight prepaid. Repair or replacement of products under this warranty does not extend the Warranty Period. To request repair or replacement under this warranty, User should contact GSC directly. GSC will provide User with a Return Material Authorization (RMA) number to return the Zmachine (or part thereof) ("Warranted Product") to GSC. GSC shall determine whether to repair or replace the Warranted Product; all products or parts replaced shall become GSC's property. In the course of warranty service, GSC may, but shall not be required to, make engineering improvements to the Warranted Product. If GSC reasonably determines that a repair or replacement is covered by the warranty, GSC shall bear the costs of shipping the repaired or replaced product to User. All other shipping costs shall be paid by User. Risk of loss or damage during shipments under this warranty shall be borne by the party shipping the product. Products shipped by User under this warranty shall be packaged in the original shipping container or equivalent packaging to protect the product. If User ships a product to GSC in unsuitable packaging, any physical damage present in the Product on receipt by GSC (and not previously reported) will be presumed to have occurred in transit and will be the responsibility of User. This warranty does not extend to any Warranted Product that has been subject to misuse, neglect, or accident; that has been damaged by external causes such as failure of or faulty electrical power; use in violation of GSC's instructions; nonstandard accessory attachment; on which the serial number has been removed or made illegible; modification by anyone other than GSC; disassembly, service, or reassembly by anyone other than GSC, unless authorized by GSC. GSC shall have no obligation to make repairs, replacements, or corrections which result, in whole or in part, from normal wear and tear. GSC makes no warranty (a) with respect to any products that are not Warranted Products, (b) with respect to any products purchased from a person other than GSC or a GSCauthorized distributor or (c) with respect to any product sold under a brand name other than GSC. This warranty is void if the User resells the Zmachine to a third party. THIS WARRANTY IS THE SOLE AND EXCLUSIVE WARRANTY FOR GSC'S PRODUCTS, EXTENDS ONLY TO THE USER THAT HAS PURCHASED THE ZMACHINE FROM GSC OR AN AUTHORIZED DEALER, AND IS EXPRESSLY IN LIEU OF ANY OTHER EXPRESS OR IMPLIED WARRANTIES INCLUDING WITHOUT LIMITATION ANY WARRANTY AS TO MERCHANTABILITY

OR FITNESS FOR A PARTICULAR PURPOSE. GSC'S MAXIMUM LIABILITY ARISING OUT OF THE SALE OF THE PRODUCTS OR THEIR USE, WHETHER BASED ON WARRANTY, CONTRACT, TORT, OR OTHERWISE, SHALL NOT EXCEED THE ACTUAL PAYMENTS RECEIVED BY GSC IN CONNECTION THEREWITH. GSC SHALL NOT BE LIABLE FOR ANY INCIDENTAL, SPECIAL, OR CONSEQUENTIAL LOSS. DAMAGE OR EXPENSE (INCLUDING WITHOUT LIMITATION LOST PROFITS) DIRECTLY OR INDIRECTLY ARISING FROM THE SALE, INABILITY TO SELL, USE OR LOSS OF USE OF ANY PRODUCT. EXCEPT AS SET FORTH HEREIN, ALL PRODUCTS ARE SUPPLIED "AS IS" WITHOUT WARRANTY OF ANY KIND, EITHER EXPRESS OR IMPLIED. All notices and other communications required by this Agreement shall be in writing and shall be delivered either by personal delivery or by mail. If delivered by mail, notices shall be sent by Express Mail or by certified or registered mail, return receipt requested, with postage and charges prepaid. The Parties agree that every dispute or difference between them arising under this Agreement, including a failure to reach a decision as described in this Agreement, shall be settled first by a meeting of the parties attempting to confer and resolve the dispute in a good faith manner. This Agreement shall be governed in accordance with the laws of the State of Ohio and each party: (a) consents to the exclusive jurisdiction and venue of the federal and state courts located in Ohio; (b) waives any objection it might have to jurisdiction or venue of such forums or that the forum is inconvenient; and (c) agrees not to bring any such action in any other jurisdiction or venue to which either party might be entitled by domicile or otherwise. No waiver by any party of any breach of the terms and conditions of this Agreement shall constitute a waiver of any subsequent breach of the same or any other terms or conditions of this Agreement. This Agreement shall be binding upon and it shall inure to the benefit of the parties hereto and their respective heirs, agents, representatives, successors and assigns. The invalidity or unenforceability of any particular provision of this Agreement shall not affect the other provisions hereof and this Agreement shall be construed in all respects as if such invalid or unenforceable provision were omitted.

Software License Agreement

The computer software ("Licensed Software") loaded on the Zmachine (the "System") is licensed, not sold, for your use under the terms of this license. Consolidated Research, Inc., d/b/a/ General Sleep Corporation ("GSC") reserves any rights not expressly granted to you. While you may possess the System, GSC retains all ownership rights and title to the Licensed Software. You are hereby granted the non-exclusive right to use the Licensed Software solely with the specific System on which the Licensed Software was provided to you. You shall not transfer the Licensed Software in any manner from the System to any other computer or system without the prior written consent of GSC. You shall not distribute copies of the Licensed Software or its related documentation to others. You shall not modify or translate the Licensed Software or its related documentation without the prior written consent of GSC. The Licensed Software is proprietary; you may not decompile, reverse engineer, disassemble, or otherwise reduce the Licensed Software to a human-perceivable form. If you transfer the System, you have the right to transfer the Licensed Software provided that the transferee agrees to be bound by the terms and conditions of this License Agreement. This License remains effective until terminated. This License will terminate automatically without notice from GSC, if you fail to comply with any term or provision of this License. Upon termination of this License, you may not make any further use of the Licensed Software. THE LICENSED SOFTWARE IS PROVIDED "AS IS" WITHOUT WARRANTY OF ANY KIND, EITHER EXPRESS OR IMPLIED, INCLUDING WITHOUT LIMITATION ANY WARRANTY WITH RESPECT TO ITS MERCHANTABILITY OR ITS FITNESS FOR ANY PARTICULAR PURPOSE. GSC DOES NOT WARRANT THAT THE FUNCTIONS CONTAINED IN THE LICENSED SOFTWARE WILL MEET YOUR REQUIREMENTS OR THAT THE OPERATION OF THE LICENSED SOFTWARE WILL BE UNINTERRUPTED OR ERROR FREE OR THAT SUCH ERRORS IN THE LICENSED SOFTWARE WILL BE CORRECTED. GSC'S ENTIRE LIABILITY TO YOU FOR ACTUAL DAMAGES FOR ANY CAUSE WHATSOEVER, AND REGARDLESS OF THE FORM OF THE ACTION, AND YOUR EXCLUSIVE REMEDY SHALL BE LIMITED TO THE MONEY PAID FOR THE SYSTEM. WHICH INCLUDED THE LICENSED SOFTWARE. IN NO EVENT SHALL GSC BE LIABLE TO YOU (1) FOR ANY INCIDENTAL, CONSEQUENTIAL, OR INDIRECT DAMAGES (INCLUDING DAMAGES FOR LOSS OF BUSINESS PROFITS, BUSINESS INTERRUPTION, LOSS OF BUSINESS INFORMATION, AND THE LIKE) ARISING OUT OF THE USE OF OR INABILITY TO USE ANY LICENSED SOFTWARE EVEN IF GSC OR ANY AUTHORIZED GSC REPRESENTATIVE HAS BEEN ADVISED OF THE POSSIBILITY OF SUCH DAMAGES;

OR (2) FOR ANY CLAIM BY ANY OTHER PARTY. This License Agreement will be construed under the laws of the State of Ohio. If any provision of this License Agreement shall be held by a court of competent jurisdiction to be contrary to law, that provision will be enforced to the maximum extent permissible, and the remaining provisions of this Agreement will remain in full force and effect. Should you have any questions concerning this License Agreement, you may contact GSC by writing to General Sleep Corporation, at 26250 Euclid Avenue, Suite 709, Euclid, Ohio 44132.

Privacy Policy

For purposes of this Agreement ("Agreement"), the following terms have the following meanings: "User" means anyone using the Zmachine (described in this manual), or any associated systems or software. "De-identified Information" shall mean Information that has been de-identified in accordance with the requirements for de-identification of protected health information under 45 CFR §164.514(b). "Information" shall mean written or electronic health information or data received by GSC from a User and includes Information or data provided in any form, including De-identified Information and Limited Data Sets. "Limited Data Set" shall have the same meaning as the term "limited data set" in 45 CFR §164.514(e), and shall include Protected Health Information that excludes the following direct identifiers of the individual or of relatives, employers, or household members of the individual: names, postal address information (other than town or city, state, and zip code), telephone numbers, fax numbers, electronic mail addresses, social security numbers, medical record numbers, health plan beneficiary numbers, account numbers, certificate/license numbers, vehicle identifiers and serial numbers (including license plate numbers), device identifiers and serial numbers, web universal resource locators (URLs), internet protocol (IP) address numbers, biometric identifiers (including finger and voice prints), full face photographic images, and any comparable images. "Protected Health Information" or "PHI" shall have the same meaning as the term "protected health information" in 45 CFR § 164.501. GSC has created and established a data repository to receive and store Information received from a User. The Information submitted by a User, may be stored by GSC in one or more data repositories. De-identified Information from the data repositories may be moved to a separate data repository for use as set forth herein. User agrees that GSC may use such De-identified Information for any purpose. User agrees that GSC is the exclusive owner of the De-identified Information. User licenses to GSC data identified as PHI for the purposes of carrying out the operations as requested by User. Unless otherwise permitted in this Agreement, no User shall have direct access to Information in the data repository. Requests, if any, from User to access or amend PHI shall be referred to GSC in writing.